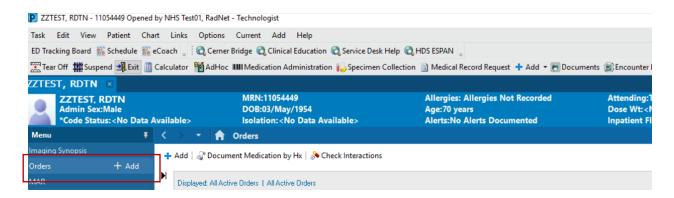


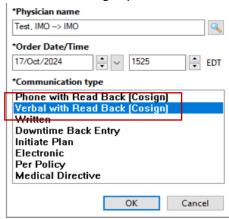
HOSPITAL INFORMATION SYSTEM (HIS)

Medication Administration Ordering and Documentation Launch into Patients Chart



Add the medication order given by the Physician

Fill out the Ordering Physician's name and choose Verbal with Read back (Cosign)



This will route to the Physician's message centre for them to sign off on after the procedure has been completed.









HOSPITAL INFORMATION SYSTEM (HIS)

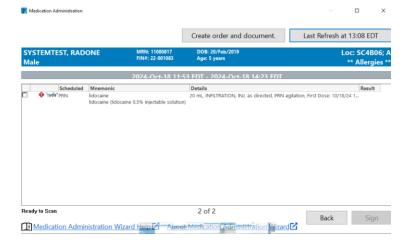
The Technologist or RN (HCP Health Care Professional) is documenting on behalf of a *scrubbed Physician* who is administering the medication



Scan Wristband. Once you scan patient's armband the window will show like this:



Scan the medication. (if no scanner, click checkbox on left hand side)



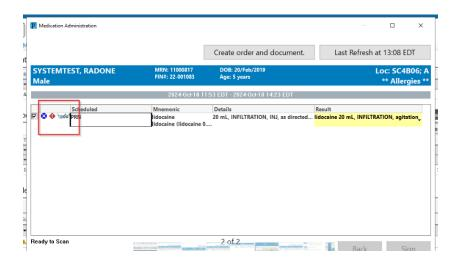




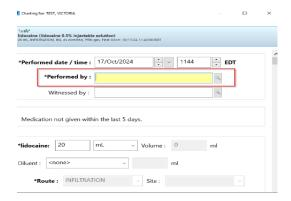


HOSPITAL INFORMATION SYSTEM (HIS)

Once the box is checked, double click on the blue X or blue checkmark.



Charting will POP open and default to HCP that is signed in, if the HCP is documenting on behalf of a physician make sure they change "**performed by**" to "scrubbed ordering Physician"



Documentation window pulls up. Fill it out, click "ok". Then when you are done hit "sign"







HOSPITAL INFORMATION SYSTEM (HIS)

Medication documentation is now updated in the patient's chart

