

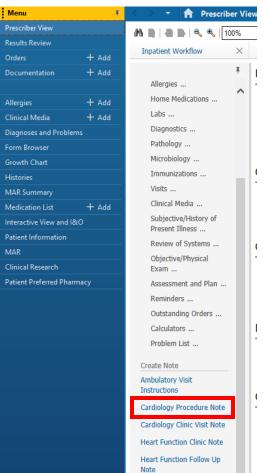
CREATING CARDIOLOGY (HIU) PROCEDURE NOTE

HOSPITAL INFORMATION SYSTEM (HIS)

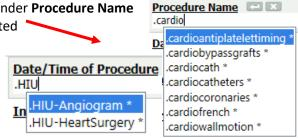
PRESCRIBERS

Creating a Cardiology (HIU) Procedure Note

 Locate Create Note Section at the bottom of your Workflow MPage and click Cardiology Procedure Note.



- 2. Procedural Note opens
- 3. To pull up the Autotext type ".cardio" or ".HIU" under **Procedure Name** select the appropriate procedure to be documented
- 4. Click enter to open up the note





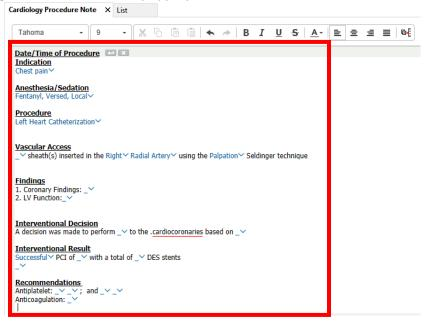




CREATING CARDIOLOGY (HIU) PROCEDURE NOTE

HOSPITAL INFORMATION SYSTEM (HIS)

5. Fill out the fields to complete documentation using the dropdown arrow or using freetext/Dragon dictation as clinically appropriate.



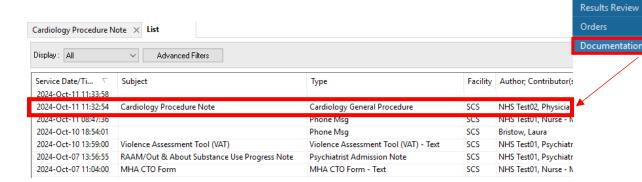
6. Click Sign/Submit when note complete and then Sign.



7. Click Refresh (found in top right hand corner of the patient chart).

3 minutes ago

8. Procedural Note will be found in the Documentation section of the Blue Menu







Menu

Prescriber View

+ Add

+ Add