

TIP SHEET

HOSPITAL INFORMATION SYSTEM (HIS)

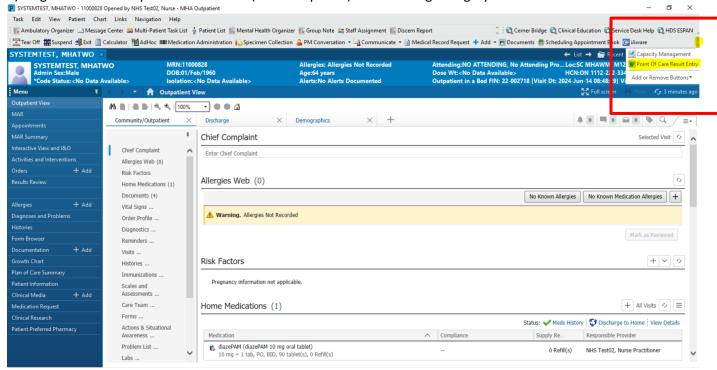
POCRE – Point of Care Result Entry

What is POCRE?

The POCRE – Point of Care Result Entry is used to order and record non-interfaced point of care tests and can be assessed from PowerChart with patient context

How to log POCRE - Point of Care Result Entry?

- 1) Log into patient chart
- 2) Single left click on upside down arrow (toolbar options) on the far right of grey menu bar.



- 3) Single left click on the Point of Care Result Entry option.
- 4) PathNet General Lab: Point of Care Result Entry window opens.

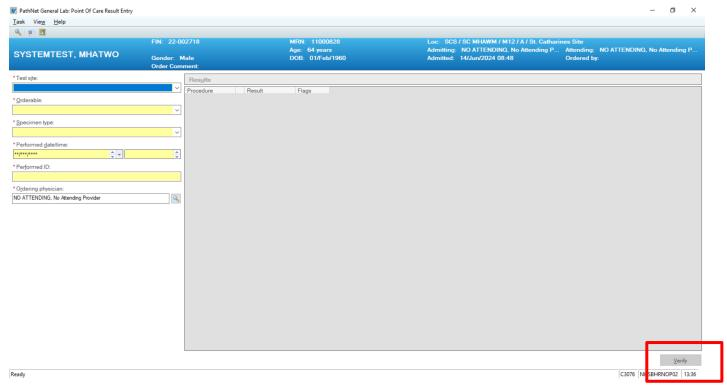






TIP SHEET

HOSPITAL INFORMATION SYSTEM (HIS)

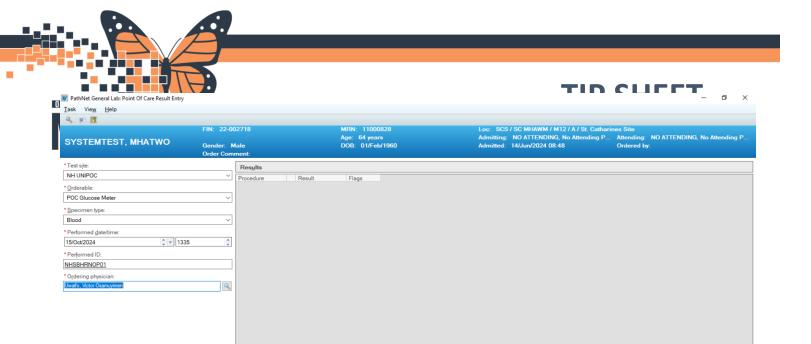


5) Complete all the fields on the left side of the window i.e Test Site, Orderable, Specimen type, Performed date/time, Performed ID and Ordering Physician.



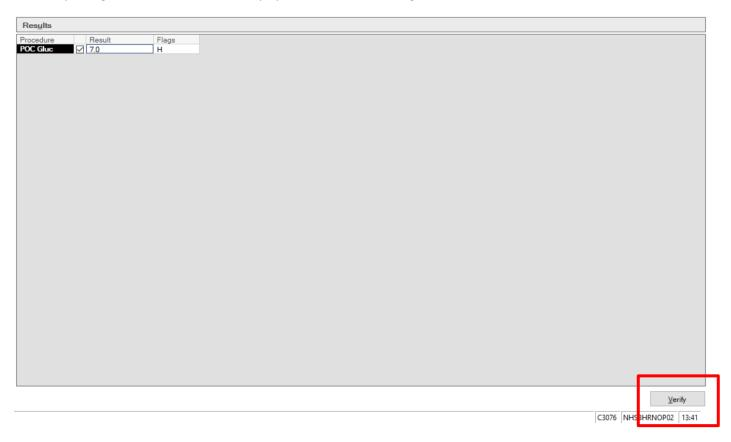






6) Single left click on the Results window on the right side in the grey area.













TIP SHEET

HOSPITAL INFORMATION SYSTEM (HIS)

9) Point of Care Results are logged.





