

## **TIP SHEET**

### **HOSPITAL INFORMATION SYSTEM (HIS)**

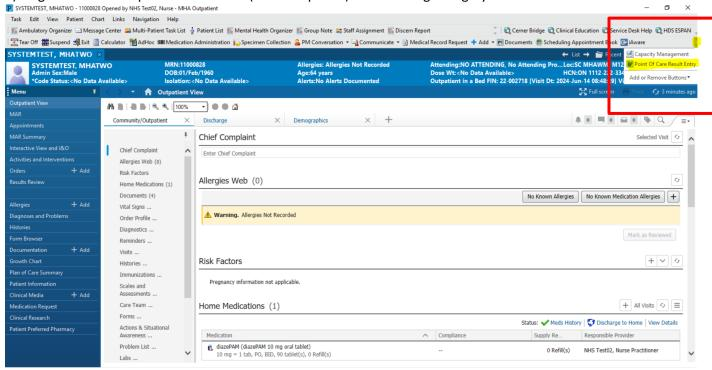
#### **POCRE – Point of Care Result Entry**

#### What is POCRE?

The POCRE – Point of Care Result Entry is used to order and record non-interfaced point of care tests and can be assessed from PowerChart with patient context

#### How to log POCRE - Point of Care Result Entry?

- 1) Log into patient chart
- 2) Single left click on upside down arrow (toolbar options) on the far right of grey menu bar.



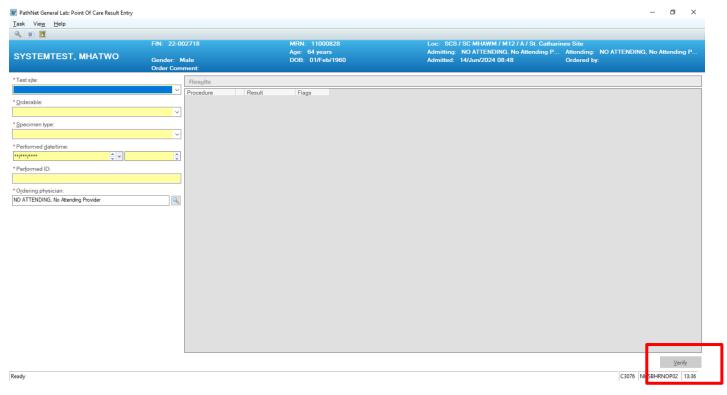
- 3) Single left click on the Point of Care Result Entry option.
- 4) PathNet General Lab: Point of Care Result Entry window opens.





## **TIP SHEET**

## **HOSPITAL INFORMATION SYSTEM (HIS)**



- 5) Complete all the fields on the left side of the window i.e Test Site, Orderable, Specimen type, Performed date/time, Performed ID and Ordering Physician.
- 6) Single left click on the Results window on the right side in the grey area.



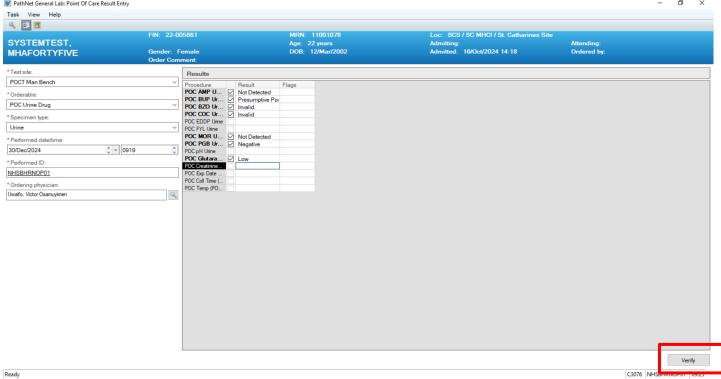






# **TIP SHEET**

## HOSPITAL INFORMATION SYSTEM (HIS)



- 7) Once you log the results for POC, Verify option on the bottom right corner becomes visible.
- 8) Single left click on the Verify button.
- 9) Point of Care Results are logged.



